

# KGD02 ON/OFF TYPE DAMPER ACTUATOR (10, 15, 20, 30Nm)

#### **DESCRIPTION**

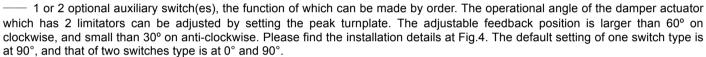
KGD02 on/off type damper actuator uses bi-directional motor to control the damper. They are widely applied for damper controls of HVAC systems and water systems, and also used for controlling global valve.

#### **CHARACTERISTICS**

- HIGH DEPENDABLE PERFORMANCE
- KGD02 on/off type damper actuator uses bi-directional magnetic clutch synchronous motor. It has overload protection function, and does not need limitator switch. The actuator will stop automatically, because the motor is clutched when it is operating to the end. And the damper actuator has a better precision adjustable mechanical limitator, and 1~2 auxiliary switches can be selected for optional.







— The 24 volt DC self-setting function is only for 24 volt AC damper actuator. It can supply enough power to let the damper actuator go back to 0°, when power supply is suddenly cut off.

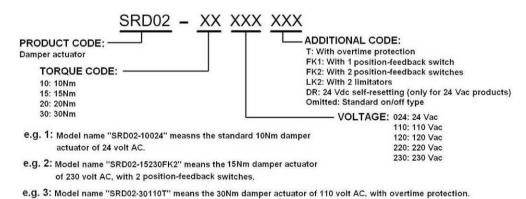
• SIMPLE AND CONVENIENT FUNCTION TESTING

It is also convenient to test the function of damper operation: press the manual button on the actuator, the gearings inside the actuator will break away. The damper can be operated manually when keep pressing the manual button. PLEASE DO NOT OPERATE WHEN POWER ON!

• SIMPLE INSTALLATION

Fix the damper actuator on the damper shaft by universal holder. (Various special actuator holding bracket can be supplied according to customers' requirements.)

#### MODEL SELECTION







# SPECIFICATIONS AND TECHNICAL DATA

MODEL	KGD02-10XXXXXX	KGD02-15XXXXXX	KGD02-20XXXXXX	KGD02-30XXXXXX			
TORQUE	≥10Nm	≥10Nm ≥15Nm		≥30Nm			
OPERATION TIME	≈66s	≈90s	≈110s	≈143s			
(50Hz/90°)							
NET WEIGHT	1.3 kg		1.67 kg				
CABLE	0.5~1.5mm <sup>2</sup>						
ROTATE ANGLE	90° <mechanical 95°<="" limitation≤="" th=""></mechanical>						
NOISE LEVEL	Maximum 45dB(A)						
IP CLASS	IP 42						
AMBIENT TEMP.	-5°C ~ +50°C						
STORAGE TEMP.	-30°C ~ +70°C						
USEFUL LIFE	>60000 cycles						

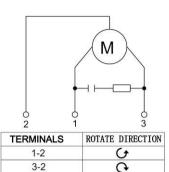
<sup>\*</sup> Power supply: rated voltage±10%

<sup>\*</sup> Power consumption: 4.5VA for 24, 110 and 120 Vac; 8.5VA for 220 and 230Vac.

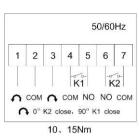


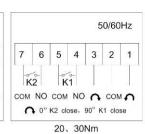
#### WIRING DIAGRAM

( Normal Model )

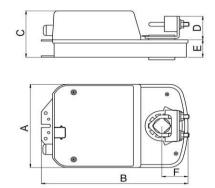


### (Model with auxiliary switch)



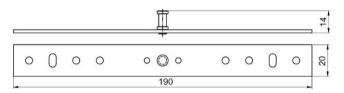


#### **DIMENSIONS**



Note: Damper shaft dimension: Ø10~18 □8~13

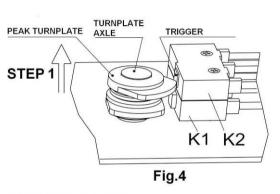
#### STANDARD SETTING BRACKET



#### INSTALLATION DIAGRAM

	DIMENSIONS (mm)						
MODEL	Α	В	С	D	Е	F	
KGD02-10XXXXXX	108	174	70	39	26	31	
KGD02-15XXXXXX	108	174	70	39	26	31	
KGD02-20XXXXXX	124	196	69	39	26	35	
KGD02-30XXXXXX	124	196	69	39	26	35	

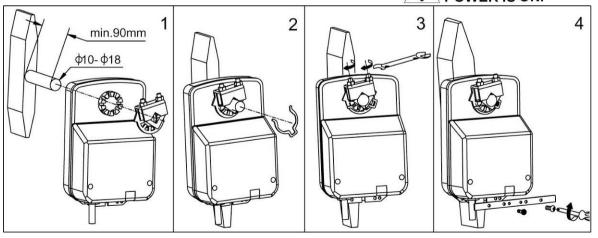
## PEAK TURNPLATE ADJUSTING



#### **TESTING STEPS:**

- 1. Take the peak turnplate out.
- 2. Turn the axle to the needed position, then put the peak turnplate back, make sure the peak is just against the trigger. (As Fig.4)

# DO NOT OPERATE WHEN POWER IS ON!



\* The accessories include 2 limitative baffles, 2 baffle setscrews (M3×6), and 1 actuator setting gasket.

D06 061220

